

Keor T EVO

THREE-PHASE UPS

from 15 to 60 kVA









Keor T EVO

THREE-PHASE UPS

Keor T EVO is an evolution of the successful Keor T range of UPS, that represents Legrand's philosophy of continuous innovation to address the changing needs of its customers. Keor T EVO has been designed with advanced technologies and latest generation components; 3 level IGBT rectifier and inverter with multi DSP controller.

It offers maximum protection and power quality for IT loads, light industrial and lighting loads. Moreover, Keor T EVO meets specific operational needs and performance parameters for key stakeholders like users and installers. Get the benefits of high-tech performance and ease of use with Keor T EVO.

Keor T EVO 40-60 kVA









Easy Installation

- Easy installation guaranteed by front access to all wiring connections.
- Availability of standard configurations with batteries or isolation transformer inside the UPS.
- Designed to easily connect an additional battery cabinet to obtain long back-up time.
- Standard internal backfeed protection which provides easy installation without additional cost in UPS supply switchboard.



0,32 m² (EVO 30 kVA, 20')



0,54 m² (EVO 60 kVA, 15')

PF=1 → VA=W

Keor T EVO is able to provide over 11% more active power than PF 0.9 UPS with same kVA Nominal power.

Reduction of Total Cost Ownership (TCO)

Thanks to its design features and the high level of efficiency (up to 96% thanks to 3-Level technology), there is a drastic reduction of TCO, even from the installation phase; the key factors that allow you to gain these advantages are:

- Transformerless Design
- High Efficiency due to 3 level IGBT topology
- Reduced dimensions and power use for air conditioning



Small Foot Print with Internal Batteries

Keor T EVO with internal batteries allows you to reach 60 kW with 15 minutes of backup time; this avoids the cost of an external battery cabinet, reduces the floor space and simplifies the installation.

Dual input

Keor T EVO UPS can be powered from two separate AC supply sources: the dual input configuration can be selected at installation by simply removing a linking connector from its input terminal.



Multicolor I FD Bar

The LED bar is highly visible even from a distance, allowing instant visual communication of the UPS status. This allows significant time savings in the event of a failure or diagnosis and considerably reassures the user.

3

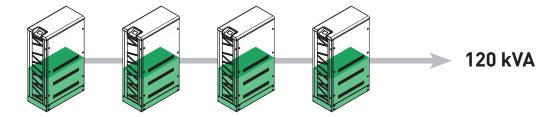




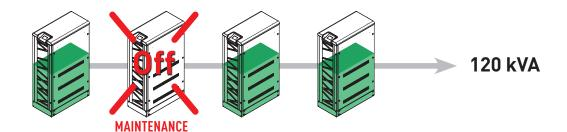
Scalable to increasethe service continuity

The parallel connections between the UPS's allow different levels of redundancy hence the maximum continuity of service.

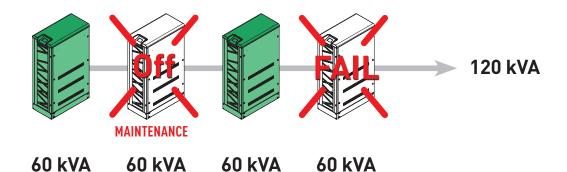
STANDARD WORKING CONDITION



AUTOMATIC LOAD RE-BALANCE IN MAINTENANCE CASE

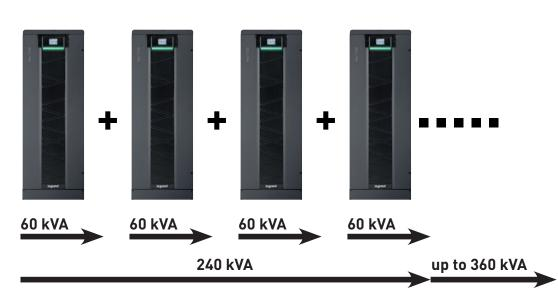


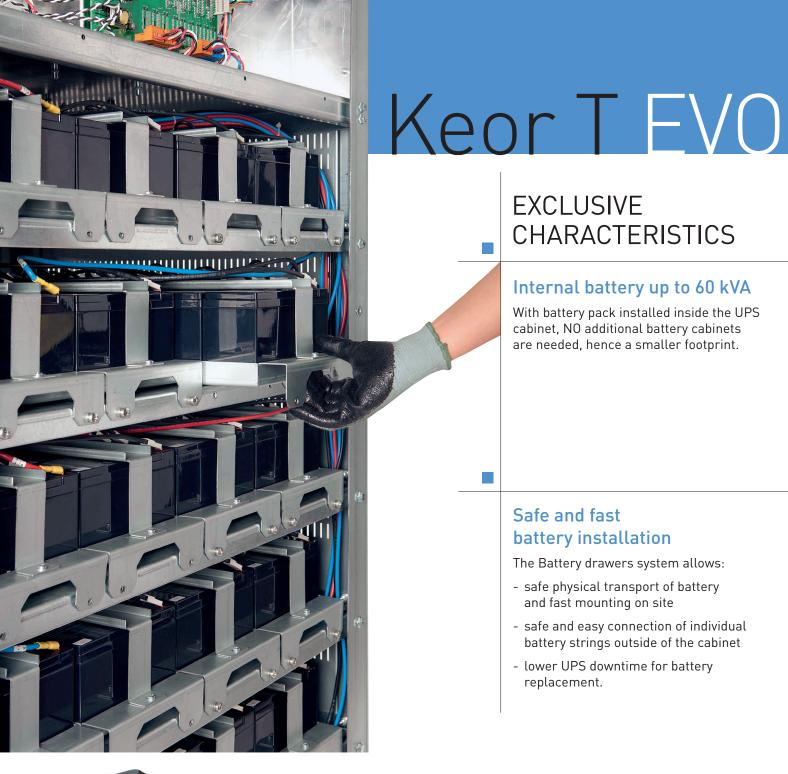
MAXIMUM AUTOMATIC LOAD BALANCE IN CASE OF FAILURE DURING MAINTENANCE



Parallelable to increase the power

Depending on the power demand, it is possible to connect Keor T EVO in parallel operation up to 6 units of the same power rating. This allows delivery of total power up to 360 kVA.





EXCLUSIVE CHARACTERISTICS

Internal battery up to 60 kVA

With battery pack installed inside the UPS cabinet, NO additional battery cabinets are needed, hence a smaller footprint.

Safe and fast battery installation


The Battery drawers system allows:

- safe physical transport of battery and fast mounting on site
- safe and easy connection of individual battery strings outside of the cabinet
- lower UPS downtime for battery replacement.



Built-in Galvanic Isolation Transformer

Optional isolation transformer in place of internal battery, reduces the foot print and thus saves space for installation.




Complete Distribution Panel with Embedded Manual bypass







Wheels for easy installation and maintenance



Communication features

- Standard RS232
- ModBus
- Programmable dry contacts
- EPO & GenSet and Remote Monitoring Panel
- USB Converter (optional)
- Internal SNMP solutions (optional)

7





KEOR T 15-30

KEOR T EVO 40-60

Pack	Cat. Nos.	Keor T	EVO		
		Nominal power kVA	Backup time (min)	Dimension H x W x D (mm)	Net weight (in kg)
1	3 110 24	15	0	1345 x 400 x 800	132
1	3 110 28	20	0	1345 x 400 x 800	134
1	3 110 32	30	0	1345 x 400 x 800	140
1	3 110 36	40	0	1650 x 600 x 900	255
1	3 110 40	60	0	1650 x 600 x 900	277
		With in	built batt	eries	
		Nominal power kVA	Backup time (min)	Dimensions H x W x D (mm)	Net weight (kg)
1	3 110 25	15	15	1345 x 400 x 800	267
1	3 110 30	20	15	1345 x 400 x 800	299
1	3 110 33	30	10	1345 x 400 x 800	305
1	3 110 38	40	15	1650 x 600 x 900	598
1	3 110 42	60	15	1650 x 600 x 900	770
		With inl	Backup time (min)	ation transformer Dimensions H x W x D (mm)	Net weight (kg)
		11.47			

Pack	Cat. Nos.	Accessories
1	3 109 11	Description Battery drawers kit for Keor T EVO 10-30 kVA (up to 60 blocks 7-9 Ah)
1	3 109 12	Battery drawers kit for Keor T EVO 40-60 kVA (up to 60 blocks 7-9 Ah)
1	3 109 13	Internal battery cables kit for battery drawers Keor T EVO 10-30 kVA
1	3 109 14	Internal battery cables kit for battery drawers Keor T EVO 40-60 kVA
1	3 109 15	Parallal kit/UPS (PCB + 5m cable)*
1	3 109 16	Kit for both in & ext battery connections for 1345H*
1	3 109 30	CS 141 SK Professional (SNMP Only)
1	3 109 31	CS 141B SK Standard (SNMP with Sensor)
1	3 109 35	CS 141M SK Industrial (SNMP with MODBUS)
1	3 110 46	Parallal connection cable
1	3 110 47	Temperature probe

NOTE: The stated back-up times in minutes are estimated and may vary according to the load characteristics, operating conditions and environment.

					'		
		With inbuilt isolation transformer					
		Nominal power kVA	Backup time (min)	Dimensions H x W x D (mm)	Net weight (kg)		
1	3 110 91	15	0	1345 x 400 x 800	222		
1	3 110 92	20	0	1345 x 400 x 800	254		
1	3 110 93	30	0	1345 x 400 x 800	270		
1	3 110 94	40	0	1650 x 600 x 900	435		
1	3 110 95	60	0	1650 x 600 x 900	507		

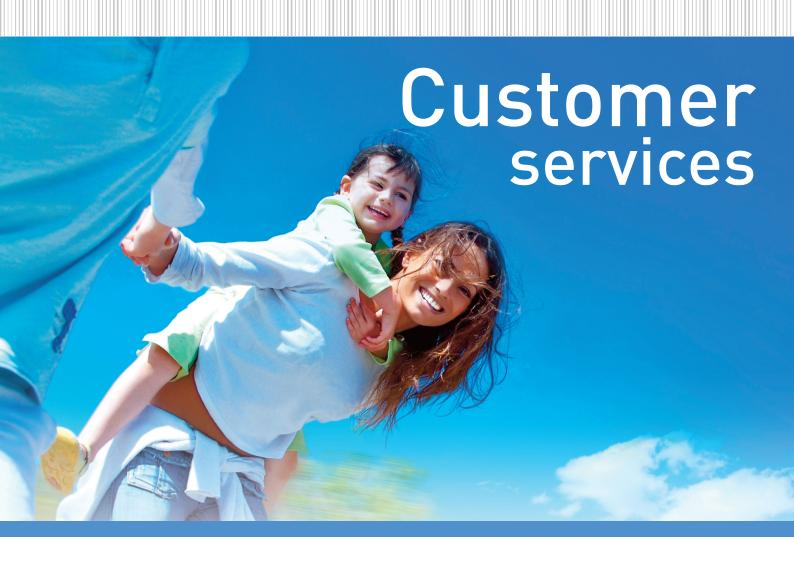
KEOR T EVO

Conventional UPS - Three-phase On-line double conversion VFI

Characteristics

Model	Keor T EVO 15	Keor T EVO 20	Keor T EVO 30	Keor T EVO 40	Keor T EVO 60		
Nominal Power (kVA)	15	20	30	40	60		
Active Power (kW)	15	20	30	40	60		
General characteristics							
Technology	On-line double conversion VFI-SS-111						
Waveform	Sinusoidal						
Architecture	Stand Alone or Distributed Parallel up to 6 units						
nput Characteristics							
Input Voltage		Range: 242 - 459V at 50% load & 338V - 459V at full load					
Input Frequency	45-65 Hz						
Input Voltage Range (Ph-Ph)		318-459 V					
THD of input current			<5% at full load				
Compatibility with Diesel Generators			Yes				
Input power factor			>0.99				
Output characteristics							
Output Voltage		380, 400, 415V	(3Ph+N+PE) (Adjustable	from front panel)			
Efficiency			up to 96%				
Efficiency in ECO mode			up to 98,5%				
Output frequency (nominal)		50 /60	Hz (Adjustable from from	nt panel)			
Output frequency tolerance		±0,1%S\	nch with Mains; ±0,01%	6 Free Run			
Crest Factor							
THD of output voltage	-						
Output power factor	1						
Output voltage tolerance	± 1%						
Overload Capability	10 min at 125%; 60 sec at 150%						
By-pass	Builtin Automatic and Mainteinance Bypass						
Batteries							
Battery type							
Internal batteries	Yes						
Battery test	Yes Automatic or Manual						
Battery Recharge Profile	IU (DIN41773)						
Communication and management			(2)				
LCD Display	Touch screen, led bar status, live synoptic view for real time						
Communication Ports	RS232, GenSet, Programmable 4 Relay Contacts, ModBus						
Back Feed Protection	Internal Back Feed Protection Device is Standard						
Audible Alarm	Acoustic alarms and warnings						
Net Interface Slot	optional SNMP card						
Emergency Power Off (EPO)			Yes				
Remote Management	Available						
Physical characteristics			7 (Valiable				
Dimensions H x W x D (mm)		1345 x 400 x 800		1650 x 6	600 x 900		
Ambient conditions		10 10 X 100 X 000		1000 X C			
Operating temperature (°C)							
Relative humidity (%)							
Protection index	20÷95% not condensing IP20						
Noise at 1 m (dBA)		< 58	11 20	<	60		
Compliance		- 00					
Reference product standards	EN 62040-1, EN 62040-2, EN 62040-3						

UPS



Reliable

Directly present in 250+ locations across India to ensure quick support, a team of 900 factory qualified engineers are available 24/7/365 to support your UPS system to ensure availability to the most critical loads.

Excellent

Numeric competitive edge lies in its ability to provide high value-added UPS systems and service for customers.

For Numeric, creating value means providing solutions with low energy consumption. The Legrand Group also provides all products required for electrical and digital building installations, particularly as an integrated system, with solution to fit customer needs.

Tailor-made

We offer a complete range of specific solutions and services to meet customer requirements:

- Technical pre-sales support
- UPS sizing and solution
- Supervision of installation, testing and commissioning.
- Operator training
- Site audits
- Warranty extension offers
- Annual maintenance contract



SERVICES

Today a business is in always ON mode with zero-tolerance for downtime. Numeric offers a wide range of products that promise seamless quality power solutions for all kinds of consumers – industrial, commercial and residential. The range of power solutions covers 3P, 2P and LI across power needs.



SITE INSPECTION, INSTALLATION SUPERVISION.

Numeric UPS' safe and fault-free operations start at the time of installation. A team of technical experts from Numeric visit the UPS site to perform a comprehensive check of the environment. The site engineer or electrical contractor is informed of their recommendations. The installation is supervised by the Numeric technical team.



SITE TEST, COMMISSIONING.

After the installations, the UPS is subjected to rigorous site tests. The UPS is configured according to user's requirements and completely set-up before going live. After successful testing, the UPS is handed over with the installation report.

Training

TRAINING

On-site training is made available to ensure the safe and efficient operation of the equipment. Hands-on training for the client's engineers and technical team can be arranged at Numeric's plants



Maintenance

PREVENTIVE MAINTENANCE

Optimal performance of the UPS require regular preventive maintenance operations, with parts replaced when needed. Numeric offers Service Contracts with Preventive Maintenance that include cleaning, UPS measurements, functional tests, technical reports (optional), battery health check up and software upgrades.



CORRECTIVE MAINTENANCE, EMERGENCY CALL

Engineers and spare parts stocks have been strategically located to handle emergencies. A powerful diagnostic software helps engineers identify the fault quickly and ensure short MTTR (Mean Time To Repair). The diagnosis further helps corrective actions such as part replacement, adjustments to be performed and return the UPS system back to normal.

Head Office

10th Floor, Prestige Center Court, Office Block, Vijaya Forum Mall, 183, NSK Salai, Vadapalani, Chennai - 600 026. Phone: +91 44 4656 5555

Regional Offices

New Delhi

A 25, 1st Floor, Mohan Co-Operative Industrial Estate, Mathura Road, New Delhi - 110 044. Phone: +91 11 26990028 / 29 / 30

Kolkata

Bhakta Tower, Plot No. KB22, 2nd & 3rd Floor, Salt Lake City, Sector - III, Kolkata - 700 098. Phone: +91 33 4021 3535 / 3536

Mumbai

C/203, Corporate Avenue, Atul Projects, Near Mirador Hotel, Chakala, Andheri Ghatkopar Link Road, Andheri (East), Mumbai - 400 099. Phone: +91 22 3385 6201

Chennai

10th Floor, Prestige Center Court, Office Block, Vijaya Forum Mall, 183, N.S.K Salai, Vadapalani, Chennai - 600 026. Phone: +91 44 3024 7236 / 200

Branch Offices

Chandigarh

SCO 4, First Floor, Sector 16, Panchkula, Chandigarh - 134 109. Phone: +91 93160 06215

Dehradun

First Floor, Plot No. 1 & 2, (679/1) Vijay Park Colony, Main Chakrata Rd, Dehradun -248 001. Phone: +91 135 272 9649

Jaipur

Plot No. J-6, Scheme-12B, Sharma Colony, Bais Godown, Jaipur - 302 019. Phone: +91 141 221 9082

Lucknow

209/B, 2nd Floor, Cyber Heights, Vibhuti Khand, Gomti Nagar, Lucknow – 226 018. Phone: +91 93352 01364

Bhubaneswar

N-2/72 Ground Floor, IRC Village, Nayapally, Bhubaneswar - 751 015. Phone: +91 674 255 0760

Guwahati

House No 02, Rajgarh Girls High School Road (Behind Rajgarh Girls High School), Guwahati - 781 007. Phone: +91 361 245 0322/245 1987

Patna

204, Fraser Road, Hemplaza, 2nd Floor, Patna - 800 001. Phone : +91 612 220 0657

Ranch

202 & 203, Bardwan Compound, Lalpur, 2nd Floor, Ranchi - 834 001. Phone: +91 651 221 4071

Ahmedabad

A-101/102, Mondeal Heights, Beside Hotel Novotel, Near Iscon Circle, S G Highway, Ahmedabad - 380 015. Phone: +91 79 6134 0555

Bhopal

Plot No. 2, 2nd Floor, Office No. 221, Akansha Building, Zone 1 M. P. Nagar, Bhopal - 462 011. Phone: +91 755 276 4202

Nagpur

Plot No.173, Ground Floor, Utkarsh Ashwini Appts, RPTS Road, Laxmi Nagar, Nagpur - 440 022. Phone: +91 712 228 6991 / 228 9668

Pune

302, 3rd Floor, Swastik Chambers, Above ICICI Bank, Off Karve Road, Erandwane, Pune - 411 004. Phone: +91 84 5201 4036

Bengalur

No-58, First Floor, Firoze White Manor, Bowring Hospital Road, Shivajinagar, Bangalore -560 001. Phone: +91 80 6822 0000

Coimbatore

No. B-15, Thirumalai Towers, No. 723, 4th Floor, Avinashi Road, Coimbatore - 641 018. Phone: +91 422 420 4018

Hyderabad

No. 205-208, 2nd Floor, Block 2, White House Kundan Bag, Begumpet, Hyderabad - 500 016. Phone: +91 40 4567 1732

Kochi

Door No. 50/1107A9, JB Manjooran Estate, 3rd Floor, Bypass Junction, Edappally, Kochi – 682 024. Phone: +91 484 2801 921

Madurai

Door. No.1, Pillayar Koil Street, S.S.Colony, Madurai - 625 016. Phone: +91 452 260 4555



Sales - enquiry.numeric@numericups.com Service - support.numeric@numericups.com TOLL FREE No.: 1800 425 3266 www.numericups.com

